

EPWRF Time Series

Database Guide

Learning Centre Indian Institute of Management Indore







Introduction



EPWRF India Time Series

- Data services from Economic and Political Weekly Research Foundation include long-term data series online in about thirteen modules covering a wide range of macro-economic and financial sector variables in a manner convenient for research and analytical work.
- It also includes economic and market reviews, financial market review, money market review, theme articles and papers on economic/financial market indicators.

Login



• Login using given user name and password.

EPWRF India Time Series

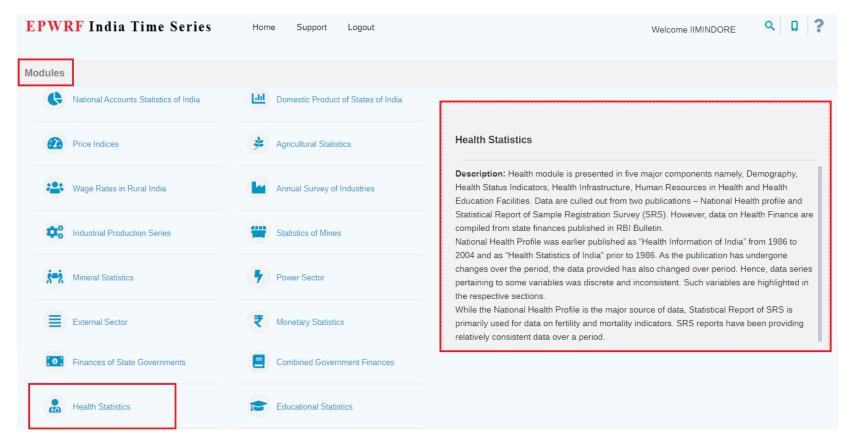
EPW Research Foundation

Home	e About Us Subscription	Support	Contact Us Create Shortc	cut Help		Q Login 🔒	
Time	Series of India's economic indi	cators built	on a strong foundation o	f Accuracy, Time	liness and Comple	User Name	
EPWF	RF India Time Series Structure	ed in 20 Mo	odules:			Forgot Password?	
¢	National Accounts Statistics of India	<u>lad</u>	Domestic Product of State of India	es 🕐	Price Indices	Login New User Register Now	
*	Agricultural Statistics	*	Wage Rates in Rural India	a 🎽	Annual Survey of In	Industries News & Updates	
\$ °°	Industrial Production Series	#	Statistics of Mines	<u>ś</u> ≡ż	Mineral Statistics	Manufactured Exports and Intermediate Imports by Indian States: Analysis Based on ASI Plant Level Data - 06/12/2019	

Modules



• Modules and their description is available. Click on browse below the desired module to find sub modules.



Sub-Modules



• Upon selection of a module, it provides description and the sub modules for further selection.

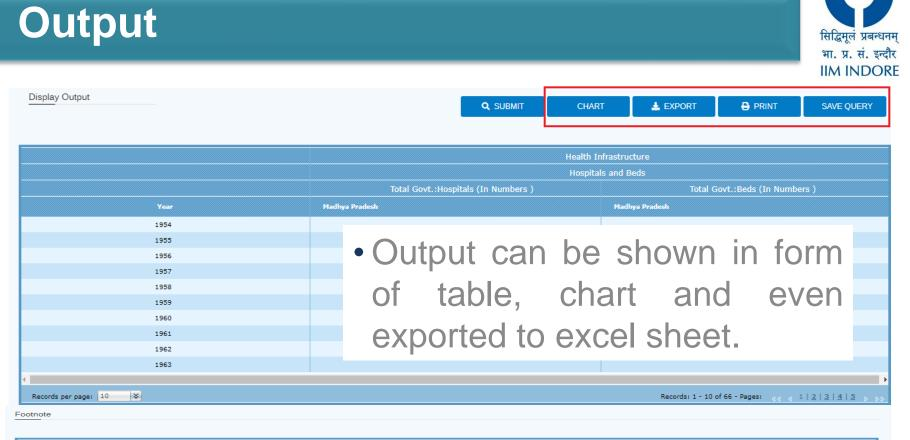
Health Statistics

		• Dack
Demography	Health Status Indicators	
Health Education Facilities	Human Resources	HealthStatistics
Health Infrastructure	Health Finance	Health module is presented in five major components namely, Demography, Health Status Indicators, Health Infrastructure, Human Resources in Health and Health Education Facilities. Data are culled out from two publications – National Health profile and Statistical Report of Sample Registration Survey (SRS). However, data on Health Finance are compiled from state
		finances published in RBI Bulletin. National Health Profile was earlier published as "Health Information of India" from 1986 to 2004 and as "Health Statistics of India" prior to 1986. As the publication has undergone changes over the period, the data provided has also changed over period. Hence, data series pertaining to some variables was discrete and inconsistent. Such variables are highlighted in the respective
		sections. While the National Health Profile is the major source of data, Statistical Report of SRS is primarily used for data on fertility and mortality indicators. SRS reports have been providing relatively consistent data over a period.

Variables



EPWRF India 7	lime Series	Home Support	Saved Q	uery Lo	gout						Welcom	e IIMINDORE		Q 🛛	?
Demography Status Educat	ion Human Resources	Infrastructure Finance												Health Stat	istics
Health Infrastructure Heads attached in Hospital Hospitals and Beds	s	Health Infrastructur	е					•	Back	đ R	eset	6 Metada	ta	😂 Data Availat	oility
Total Govt. 		Hospitals and Beds:Total Govt. 💌 Hospitals Beds						Description: Health Infrastructure covers state-wise indicators regarding various public healthcare services namely government hospitals and beds in rural and urban areas, government and private blood banks, AYUSH hospitals and dispensaries, sub-centres, community health centres,							
Dispensaries and Beds						E			Data perta	aining to infra	astructura	ment mental h al facilities are dia /Health Inf	comp	iled from vario	us •
		Select Parameters]												
Total Ayurveda Unani Siddha Yoga		All-India/State/UT's Karnataka Kerala Madhya Pradesh Maharashtra					• •	Ye 19! 19! 19! 19!	54 55 56						*
	•	manarashra												E	٢
	Summary ∛ Variable List: All-India/State/UT's	Hospitals and Beds:Tot Madhya Pradesh	al Govt.:- Ho	ospitals Bed	s										
	Year	1954 1955 1956 1957 1977 1978 1979 1980 2000 2001 2002 2003	1981 1982	1983 1984	1985	1986 198	87 198	8 1989	1990 199	1 1992 19	93 1994	1972 1973 1995 1996 2018 2019			
Please select the filters above to define your query. Your selection will be displayed in the area below. Display Output						Q SUBMIT		СНА	RT	🛓 EXPOF		🔒 Print		SAVE QUER	_
						SOBWIT		СНА				B PRINT		SAVE QUER	·



Description

1954 to 2018 - State Figures will not add up to All India Total as data for states is as per reference year.

1958 to 1958 : Hospitals and Beds- Hospitals Include Hospitals and Sanatoria

1999 to 2001 : Hospitals and Beds- Rural/Urban distribution are not strictly comparable over years as standard classification procedures are not followed by States/Uts.

Source

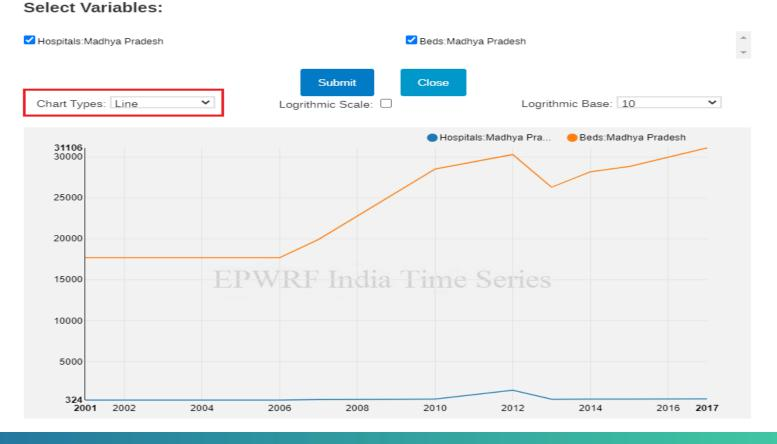
Description	
1973 to 1980-Pocket Book of Health Statistics	^
1981 to 1985-Health Statistics of India	
1986 to 2004-Health Information of India	
2005 to 2018-National Health Profile	-

Chart



• The output can be seen in form of various chart types by selecting the desired variables (maximum 5).





8

Save Query



• The query can be saved for further use. It is saved using password for security.

Save Query

Enter Query Name: Health Enter Password: ••••••		Enter Query name and Password All queries can be accessed throug saved query tab.					
EPWRF India Time Series	Home	Support	Saved Query	Logout Load Saved Query			
Demography Status Education Human Resources	Infrastructure	Finance					



Thank You

Please write back at <u>library@iimidr.ac.in</u> for further help/clarification.





